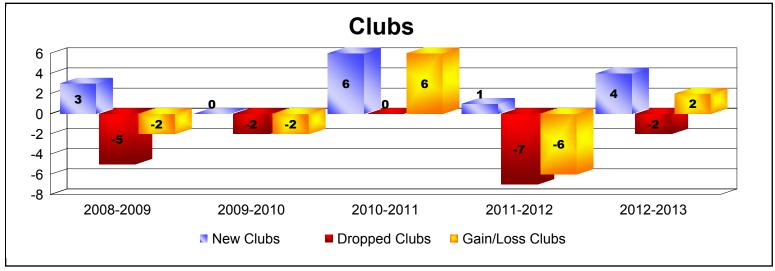
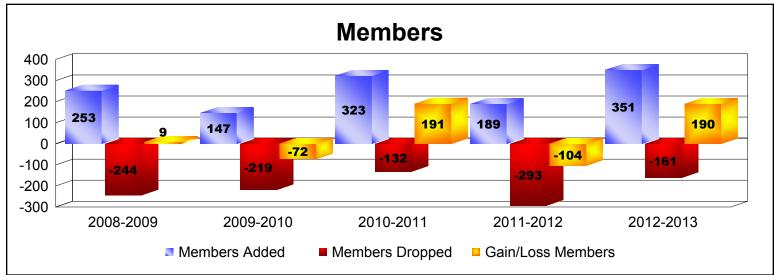
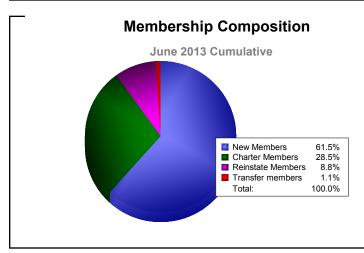
District H 2

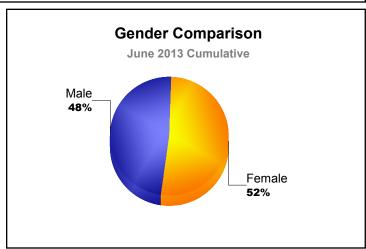
As of June 2013 Cumulative

Year	New Clubs	Dropped Clubs	Gain/ Loss Clubs	New Members	Charter Members	Reinstate Members	Transfer Members	Total Member Added	Total Members Dropped	Gain/ Loss Members
2008-2009	3	-5	-2	163	64	20	6	253	-244	9
2009-2010	0	-2	-2	112	0	34	1	147	-219	-72
2010-2011	6	0	6	131	172	17	3	323	-132	191
2011-2012	1	-7	-6	106	41	41	1	189	-293	-104
2012-2013	4	-2	2	216	100	31	4	351	-161	190
Average	3	-3	0	146	75	29	3	253	-210	43









MBR0065 Page 1 of 1 9/12/2013 11:21:42AM